

KR 3 D1200 HM



Technical data

Maximum reach	1200 mm
Maximum diameter	1200 mm
Volume of working envelope	-
Maximum payload	6 kg
Rated payload	3 kg
Number of axes	4
Number of controlled axes	4
Pose repeatability (ISO 9283)	± 0.05 mm
Mounting position	Ceiling
Footprint	-
Weight	approx. 95 kg
Default color	Stainless steel
Sound level	< 75 dB (A)

Axis data

Motion range	
A1	-109 ° / 42 °
A2	-109 ° / 42 °
A3	-109 ° / 42 °
A4	±355 °
Speed with rated payload	
A1	600 °/s
A2	600 °/s
A3	600 °/s
A4	840 °/s

Operating conditions

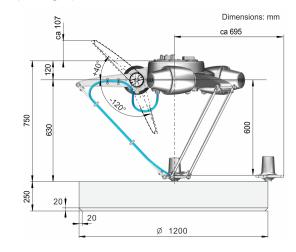
Ambient temperature during opera- 0 $^\circ\mathrm{C}$ to 45 $^\circ\mathrm{C}$ (273 K to 318 K) tion

Protection rating

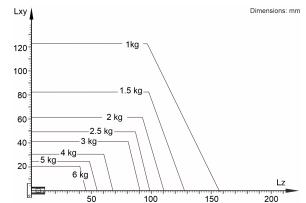
Protection rating (IEC 60529)	IP67
Protection rating, robot wrist (IEC 60529)	-
Controller	

Controller	KR C5 micro

Workspace graphic

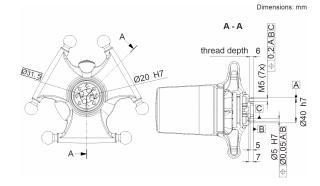


Payload diagram



The KR 3 D1200 HM is designed for a rated payload of 3 kg in order to optimize the dynamic performance of the robot. With reduced load center distances and favorable supplementary loads, a maximum payload of up to 6 kg can be mounted. The specific KUKA Load case must be verified using KUKA. For further consultation, please contact KUKA Service.

Mounting flange



Details provided about the properties and usability of the products are purely for information purposes and do not constitute a guarantee of these characteristics. The extent of goods delivered and services performed is determined by the subject matter of the specific contract. No liability accepted for errors or omissions. 0000-283-190 / V9.1 / 25.08.2023 / en

KUKA Deutschland GmbH Zugspitzstrasse 140, 86165 Augsburg, Germany. Tel.: +49 821 797-4000, www.kuka.com