

KR 10 R1100-2



Technical data

Maximum reach	1101 mm
Maximum payload	11.1 kg
Pose repeatability (ISO 9283)	± 0.02 mm
Number of axes	6
Mounting position	Floor;
	Ceiling;
	Wall;
	Desired angle
Footprint	208 mm x 208 mm
Weight	approx. 55 kg

Axis data

Motion range	
A1	±170 °
A2	-190 ° / 45 °
A3 A4 A5	-120 ° / 156 °
A4	±185 °
A5	±120 °
A6	±350 °

Operating conditions

Ambient temperature during opera- 0 °C to 45 °C (273 K to 318 K) tion

Protection rating

Protection rating (IEC 60529)	IP65 / IP67
Protection rating, robot wrist (IEC	IP65 / IP67
60529)	

Controller

Controller	KR C5 micro;
	KR C4 smallsize-2;
	KR C4 compact

Certificates

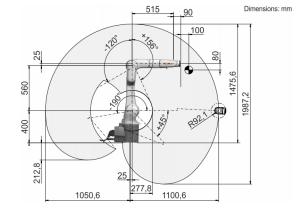
ESD requirements IEC61340-5-1; ANSI/ESD S20.20

Cycle time

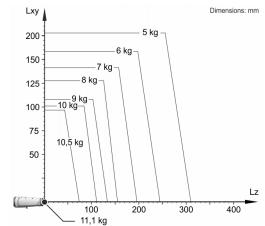
140 cycles per minute (25 mm / 305 mm / 25 mm, 1 kg)



Workspace graphic

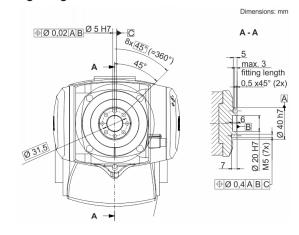


Payload diagram



The KR 10 R1100-2 is designed for a rated payload of 10 kg in order to optimize the dynamic performance of the robot. With reduced load center distances and favorable supplementary loads, a maximum payload of up to 11.1 kg can be mounted. The specific KUKA Load case must be verified using KUKA. For further consultation, please contact KUKA Service.

Mounting flange



Details provided about the properties and usability of the products are purely for information purposes and do not constitute a guarantee of these characteristics. The extent of goods delivered and services performed is determined by the subject matter of the specific contract. No liability accepted for errors or omissions. 0000-290-003 / V15.1 / 07.03.2024 / en

KUKA Deutschland GmbH Zugspitzstrasse 140, 86165 Augsburg, Germany. Tel.: +49 821 797-4000, www.kuka.com