



# KR 6 R900 CR



## Technical data

Maximum reach	901.5 mm
Maximum payload	6 kg
Pose repeatability (ISO 9283)	± 0.03 mm
Number of axes	6
Mounting position	Floor;
	Ceiling;
	Wall;
	Desired angle
Footprint	320 mm x 320 mm
Weight	approx. 52 kg

#### Axis data

Motion range	
A1	±170 °
A2	-190 ° / 45 °
A3	-120 ° / 156 °
A4	±185 °
A2 A3 A4 A5 A6	±120 °
A6	±350 °

## Operating conditions

Ambient temperature during opera-  $\,$  5 °C to 45 °C (278 K to 318 K) tion

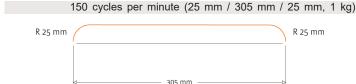
## **Protection rating**

Protection rating (IEC 60529)	IP54
Protection rating, robot wrist (IEC	IP54
60529)	

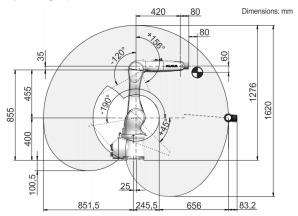
#### Controller

Controller	KR C5 micro;
	KR C4 smallsize-2;
	KR C4 compact

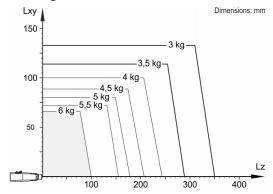
## Cycle time



## Workspace graphic

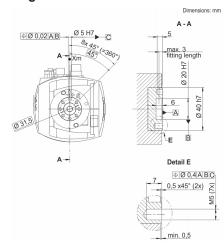


## Payload diagram



The KR 6 R900 CR is designed for a rated payload of 3 kg in order to optimize the dynamic performance of the robot. The maximum payload of 6 kg applies only if the position of the center of mass is 0 mm and a supplementary load optimized for the load case is mounted. The specific load case must be verified using KUKA.Load or KUKA Compose. For further consultation, please contact KUKA Support.

## Mounting flange



Details provided about the properties and usability of the products are purely for information purposes and do not constitute a guarantee of these characteristics. The extent of goods delivered and services performed is determined by the subject matter of the specific contract. No liability accepted for errors or omissions.

0000-293-591 / V14.1 / 27.05.2022 / en