



KR 10 R900 CR



Technical data

901.5 mm
10 kg
± 0.03 mm
6
Floor;
Ceiling;
Wall;
Desired angle
320 mm x 320 mm
approx. 52 kg

Axis data

Motion range	
A1	±170 °
A2 A3 A4 A5 A6	-190 ° / 45 °
A3	-120 ° / 156 °
A4	±185 °
A5	±120 °
A6	±350 °

Operating conditions

Ambient temperature during opera-	5 °C to 45 °C (278 K to 318 K)
tion	

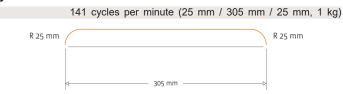
Protection rating

Protection rating (IEC 60529)	IP54
Protection rating, robot wrist (IEC	IP54
60529)	

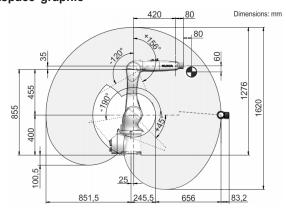
Controller

Controller	KR C5 micro;
	KR C4 smallsize-2;
	KR C4 compact

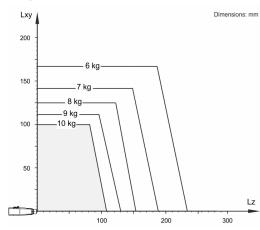
Cycle time



Workspace graphic



Payload diagram



The KR 10 R900 CR is designed for a rated payload of 5 kg in order to optimize the dynamic performance of the robot. The maximum payload of 10 kg applies only if the position of the center of mass is 0 mm and a supplementary load optimized for the load case is mounted. The specific load case must be verified using KUKA.Load or KUKA Compose. For further consultation, please contact KUKA Support.

Mounting flange

