
# KUKA



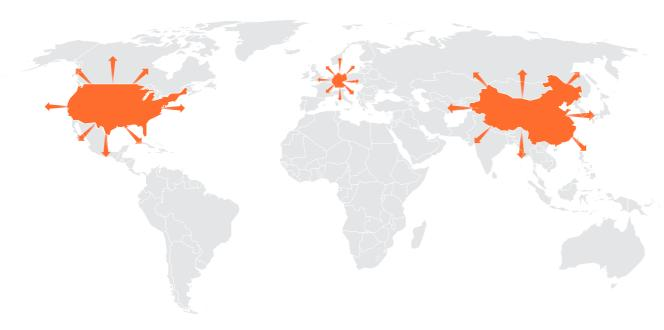
Technology\_Friction stir welding





### Find us locally

Our competent specialists cover the markets in EMEA, the Americas and Asia where we can provide testing facilities for validation of our solutions for your products.



# Friction stir welding Innovative technology for the growing e-mobility market

#### Individual solutions for challenging tasks

Friction stir welding from KUKA Industries is an integral part of KUKA's extensive spectrum of products and services. As a manufacturer of flexible systems for automated production, KUKA Industries has the experience and expertise to develop and implement cost-effective complete solutions with high process reliability. Our process and technology consulting is impartial and neutral with regard to selection of the suitable process, because only the result is important to us – the right solution for you.

## Friction stir welding

The process is particularly suitable for the economical joining of non-ferrous metals and mixed-material combinations.

Friction stir welding (FSW) is a solid-phase joining process in which the materials to be joined are not melted to form a weld pool. The parts being joined are "stirred" by means of a rotating tool in the plastic state below the solidus. Friction stir welding is generally carried out using a tool consisting of a shoulder and a welding pin. The welding pin is positioned centrally under the shoulder.

The parts being joined are firmly clamped to the welding fixture. In the conventional process, the shoulder and pin rotate about their own axis and are pushed into the joint between the two workpieces with a defined force. Alternatively, there are processes with a fixed shoulder and a rotating pin. Frictional heat is generated between the tool and the parts to be joined, causing the material to plasticize.

#### Advantages of the process

#### Top weld quality

- No welding defects such as pores or cracks
- Joining of a wide variety of materials possible
- Comparatively low heat input since joining occurs at around 80 90 % of the melting temperatures
- High seam strength with minimal welding distortion

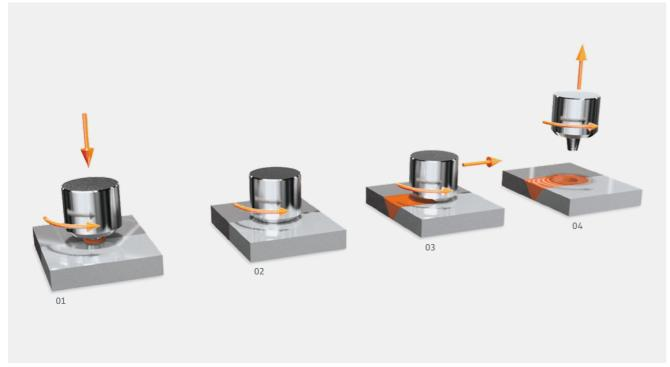
#### High savings potential

- Economical joining of complex 3D geometries
- Material savings through component optimization
- No consumables such as shielding gas or filler wire

#### Green technology

- Environmentally friendly process with low energy consumption
- No fume exposure or anti-glare measures required

#### Process steps



**01** Approach and plunge

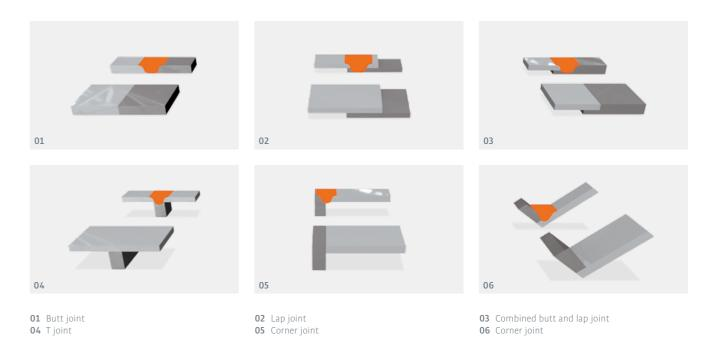
02 Dwell time for heating

03 Welding process with feed


**04** Retraction at end of seam

## Wide variety of material combinations

#### Possible weld forms



The process is especially suited to welding aluminum alloys and other non-ferrous metals with low melting points.



## **Extensive applications**

Friction stir welding technology is used in many different industries, ranging from the automotive and aerospace industries to rail vehicle and ship construction and also the electronics sector and general industry.

#### Typical applications

#### Rail vehicle construction

- Joining of side walls and roof assemblies for high-speed trains
- Aluminum sheets or profiles (double-walled panels)
- Typical materials: 6000 series aluminum alloys
- Advantages:
- Use of highly cost-effectiveFSW gantry systems
- Integration of additional machining processes such as milling and drilling



#### Aerospace industry

- Joining of aircraft fuselage parts and rocket components
- Typical materials: High-strength 2000 and 7000 series aluminum alloys
- · Advantages:
- Highly reliable and gas-tight weld seams
- Low heat distortion and special surface characteristics




#### Automotive industry

- Joining of automotive components for the cooling system, car body and powertrain as well as components for e-mobility
- Material combinations of aluminum sheets, continuously cast sections and cast components
- Typical materials: 4000 / 5000 / 6000 series aluminum alloys
- Advantages:
- Economical joining of complex3D seams
- Joining of material combinations that are difficult to weld



#### General industry

- Joining of cooling systems for power electronics and of housings for cell phones or control panels
- Cast components with aluminum sheets or sections
- Welds with high conductivity for transformers and batteries
- Typical materials: Aluminum, copper and magnesium alloys
- Advantages:
- Economical joining of complex3D seams
- Joining of various material combinations





# Broad range of products and services

- → Feasibility and process studies
- → Trial welds, tool selection and parameter optimization
- → Design and construction of part-specific clamping equipment
- → Design, manufacture and delivery of production systems
- → Integration of friction stir welding processes in automated manufacturing lines
- → Quality concepts and process optimization of the manufacturing system

#### **Customized solutions**

KUKA Industries offers you customized complete solutions that are cost-effective and have high process reliability. Besides robot-based solutions, we also offer solutions with gantries which can be perfectly adapted to suit your needs.

For applications in which a fixed shoulder is advantageous for welding, we offer you a solution incorporating ESAB-licensed technology.

# Friction stir welding robot-based

#### Features

- Use of heavy-duty robots with process-specific software and hardware additions and expansions
- Suitable for the cost-effective joining of thin-walled non-ferrous metals (aluminum up to 8 mm)

#### Advantages

- Joining of complex 3D seams
- Large workspace, can be expanded by means of linear axes
- Low investment costs

# Revolutionary control technology and process monitoring made by KUKA

#### Control technology

- Force / torque control to compensate for component tolerances and compliance:
   Force control in Z direction and position control in X and Y directions
- Suitable for process forces of up to 10 kN in the entire workspace
- Uniform workspace for robots and positioners for simplified programming (mathematically coupled workspace)
- One controller for up to 18 axes (KRC4 Extended)
- Internet-based KUKA RemoteService

#### KUKA PCD: process parameter control and monitoring

- Numerical parameter monitoring with graphical curve trace
- Graphical and tabular display of parameters in different views
- Component and product data management
- Language settings
- Process diagnosis



Numerical parameter monitoring



Current process data



Graphical curve trace



Diagnostic messages

#### Industrie 4.0

All process data from the KUKA PCD (Process Control and Documentation) are numerically monitored and electronically archived. These data are thus available for further analysis (for example, in Cloud systems). This is the basis for the implementation of Industrie 4.0. It increases productivity while ensuring traceable quality and data transparency.



# **KUKA Industries** – Your global partner from engineering to service

Long before the first workpiece passes through your application, we support you with our know-how.

Consultation, planning, engineering, implementation all the way through to complete customer service – all around the globe. We know what you need and have the right solution ready for you. One of the ways we ensure this is through our unique KUKA TechCenter. Our engineers carry out feasibility investigations and test the practicability of innovative concepts. Besides trial welds and parameter optimization, complete validation of your process is carried out.

Of course, the best kind of service is the kind you don't need to waste any words about because everything functions perfectly. KUKA Industries offers you exactly this kind of service – and it doesn't just start with maintenance and end with spare parts: from process and system training to comprehensive concepts for supplying and stocking spare and wearing parts, not forgetting maintenance, servicing, telediagnostics and hotline support.

#### We can be found locally all over the world:

Argentina Malaysia Australia Mexico New Zealand Austria Norway Portugal Chile Russia China Czech Republic Switzerland Germany Singapore Slovakia Hungary France South Africa Great Britain Taiwan, China India Thailand Italy Turkey Korea USA

For further information please contact us at <a href="mailto:frictionwelding.industries.de@kuka.com">frictionwelding.industries.de@kuka.com</a>

KUKA Deutschland GmbH Zugspitzstrasse 140, 86165 Augsburg/Germany T+49 821797-0 F+49 821797-1991 kontakt@kuka.com

Specifications regarding the characteristics and usability of the products do not constitute a warranty of properties. They are intended to serve informative purposes only. Solely the respective contract of sale shall be binding in respect of the extent of our services and supplies. Some items of equipment depicted in the illustrations are optional and are not included in the standard scope of supply. Technical Data and illustrations are not binding for the delivery. Subject to change without prior notice.

TB|Rührreibschweißen|EN|03|0619